


#### The Jain World School, Mawar, Mati.

SUMMER HOLIDAY HOMEWORK ASSIGNMENT CLASS:- UKG

Sunshine on my mind, summertime in my soul."



#### Dear Parents! Greetings!

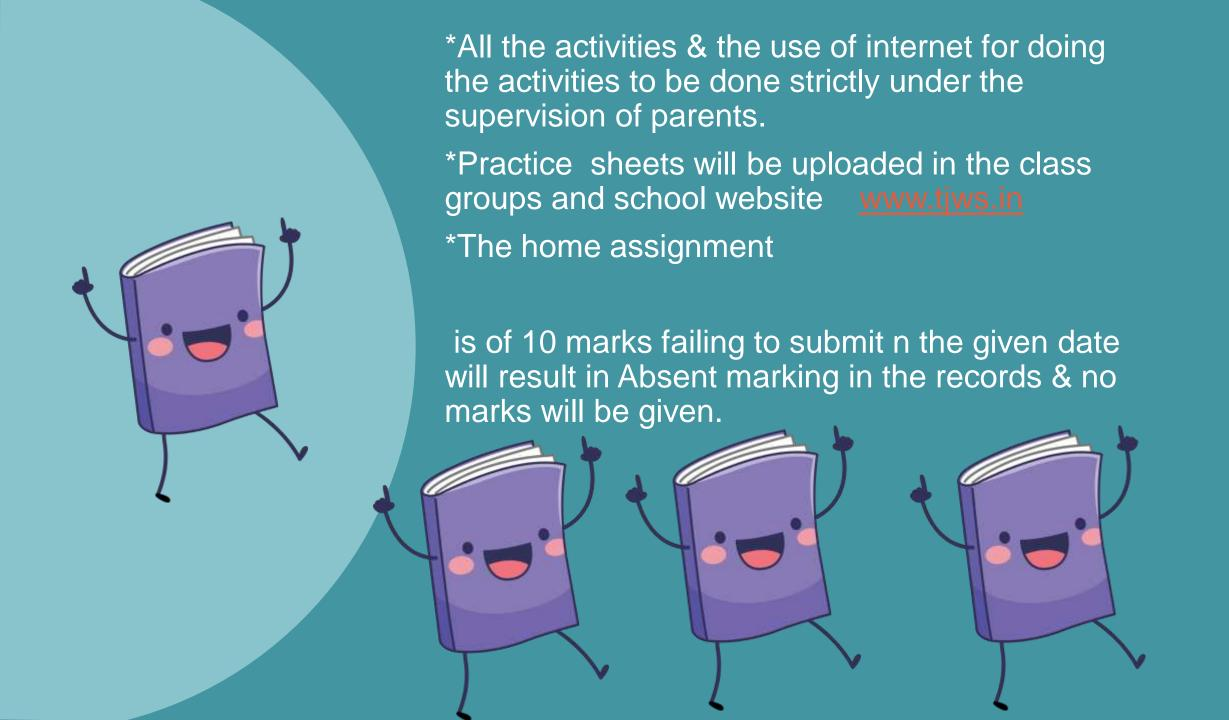
Summer vacation is probably the best time of the year for the little ones, It's time for loads of fun for them, we have planned out some simple & interesting activities for our students & they are in amalgamation of simple yet thoughtfully planned activities which promote critical skills amongst young learner. It's an art integrated protect based on scholastic & co-scholastic activities targeting competency based learning.

Please note:- the term 1 assessment from the holiday homework. Students are to complete the activities & submit to their class teacher/subject teachers by the

given dates:-

s.no	Subject	Date
1	English/ Maths	08.07.24
2	Hindi/Science	09.07.24
3	Sst/Evs	10.07.24
4	Computer/Physics	11.07.24
5	Chemistry / Biology	12.07.24
6	Jeevan Kaushal	13.07.24






### Dear Parents,

IN ADDITION TO THE HOLIDAYS HOMEWORK ACTIVITIES, WE WOULD ALSO SUGGEST THE FOLLOWING ACTIVITIES FOR STUDENTS:- THE STUDENTS TO PRACTICE WRITING ONE PAGE OF ENGLISH & HINDI IN A SEPARATE NOTEBOOK ON AN ALTERNATE BASIS DUING THE HOLIDAYS & THE SAME HAS TO BE BROUGHT TO SCOOL ON REOPENING. THE STUDENTS TO BE GUIDED TO READ SIMPLE STORY BOOKS WITH SHORT SENTENCES & BOLD ILLUSTRATIONS. PARENTS CAN ALSO LOG INTO STORY WEAVER <a href="https://storyweaver.org.in/">https://storyweaver.org.in/</a>. THE APP HAS SHORT INTERESTING & AGE APPROPRIATE STORIES FOR ALL THE AGE GROUP & IN ALL LANGUAGES. THE STUDENTS TO ALSO FOLLOW A DAILY ROUTINE OF EXERCISES AT HOME TO KEEP THEMSELVES FIT & STRONG


YOUTUBE LINK FOR REFERENCE -: https://youtu.be/fb5-7+lix-1

#### ASSIGNMENT INFORMATION

Book name	work				
let's check English and maths	Do page no. 1 to 10				
Book of rhymes and stories	Theme:- King and queen ,Action songs & Friendship				
आओ गायें बाल कविताएँ	मुस्कान,				
let's check hindi	Do page no 7 to 11				
world around us EVS 3	Do page no 5 to 7				
Hindi Bhasha 1	Do page no 11 to 18, 23 to 26,31 to 34				
Maths 1	Do page no 7 to 8 & amp;11 to 12				
Craft	Do page no 11 to 17				
Art	Do page no 5 to 8				
Hindi Bhasha 1 level 3	Read page no 7 to 9				



Note: Do your Holidays Homework in school notebooks For worksheets take print out. And paste it in your respective subject notebook.



**Learning Time:** Learn to wish Good Morning, Good Afternoon and Good night.

\* Learn 5 sentences on Myself.

\*Learn Mother's and Father's Mobile number.

<u>Play Outdoor Games:</u> Ensure that children should not spend too much time on electronic gadgets as they harm the eyes and make us lethargic. So encourage your child to go for cycling, hide and seek & running etc. as these will make them active & social.

\*Converse in English: To develop the conversation skills of children in English ensure to converse small sentences in English only. Read out story books with big illustrations and after finishing the story discuss it with your child.

\*Emphasize more on phonic sounds and encourage Word Building words and Picture Talk. Teachers are trying to encourage the children to use simple words, phrases and sentences like:

- May I come in Ma'am?
- May I drink water?
- May I go to the toilet?
- I am feeling thirsty.
- I am feeling hungry.
- Please give me a pencil.
- Please give me an eraser etc.

#### HINDI WORKSHEETS



## खाली स्थान भरो

यश رې ه ८ त मत कर तक यल आम पक गए। (दस/ कट य र पढ़े। (चलकर/सरकर पर चल पर चढ़। (टब/बस (सड़क /बहस (कट/मटर) (शहद/महल (पल/धर) सच/कप (घर/फल (नल/पथ (**पल/हल**)

#### ENGLISH WORKSHEETS



words given below. Write a word which rhymes with each of the

	mug	goat	fig	bat	nut	park	bed	tap	pig big
3	bun	gob	look	ti	sad	sit	kite	net	pen
	1	1		1	1	1	1	1	1

English

Join unscrambled words with correct words:

inb

jet bin

tje

tma

fin

nte

mat

inf

top

opm

net

otp

mop

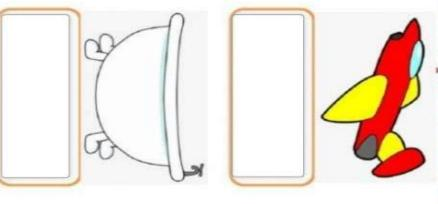
tub

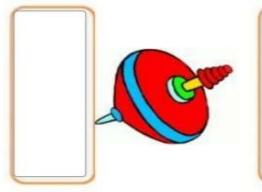
otd


tbu


dot

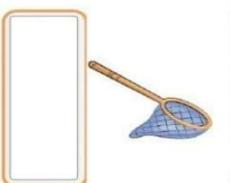
# Look at the picture and write the words:








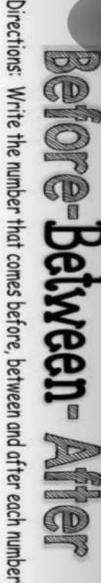






#### MATHS WORKSHEETS



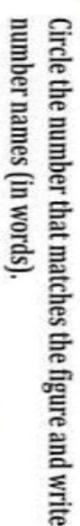











### Count and match



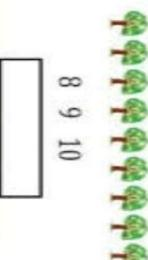





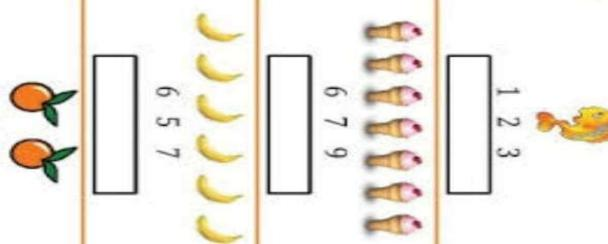





02













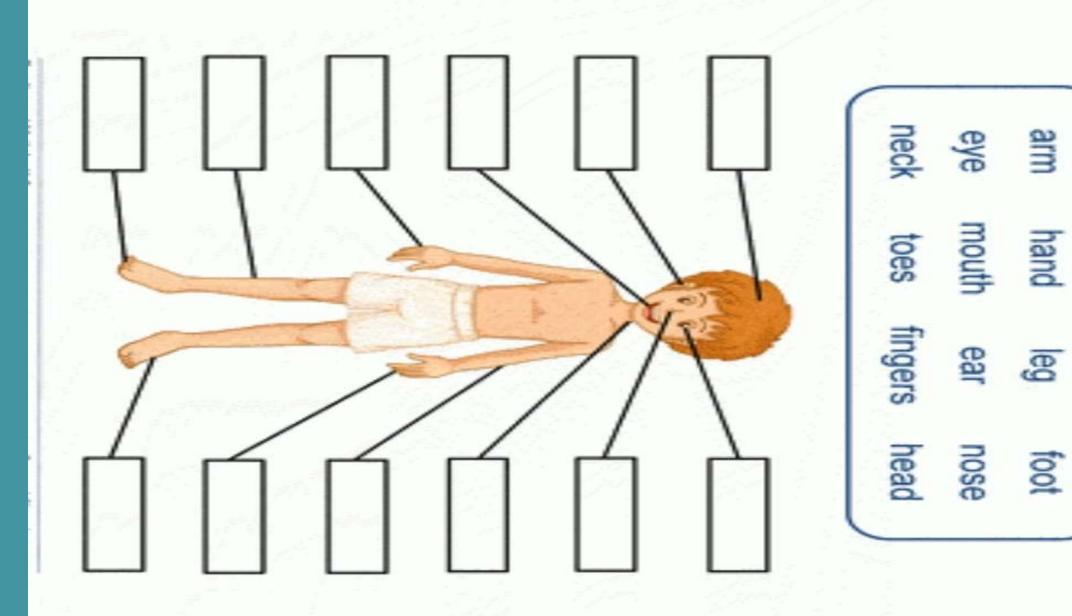


# Colour only as many objects as the given numbers





#### EVS WORKSHEETS



Label the parts of the body below.

arm

leg

